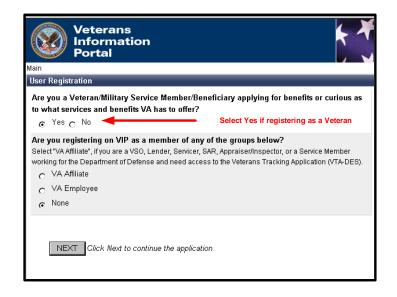
Veteran Information Portal: Obtaining Your Certificate of Eligibility Online

I. Register for the Portal

Step 1: To obtain a User Name and password, go to the Veterans Information Portal at <u>https://vip.vba.va.gov</u>. Select "User Registration" by double-clicking on the hyperlink found on the left-hand side of your screen.



Step 2: Answer the questions that appear on the User Registration screen. Most Veterans and Servicemembers will answer "Yes" to the first question and "None" to the second question. Once complete, click the "Next" button to continue.

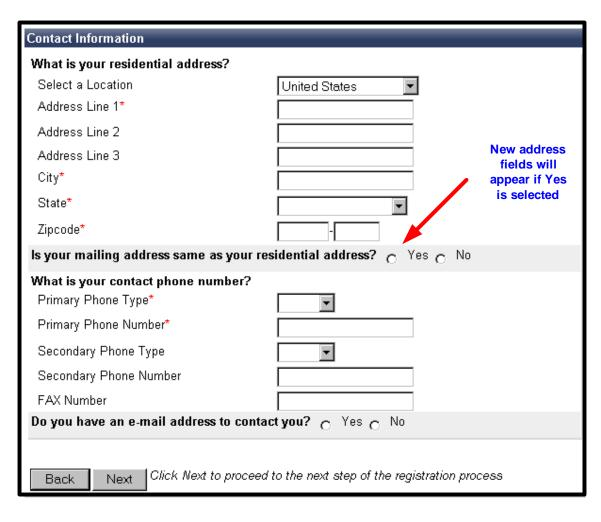


Step 3: Enter the information requested on the Personal Information screen (the red asterisk denotes that the field is required). Be sure to answer the questions accurately and completely. The information entered should match your DD214 or, if on active duty, your statement of service. If you served under a different last name, be sure to select "Yes" to the last question on the screen. A box will then appear for you to enter the name (last name only) that you served under. Once complete, click the "Next" button to continue.

Note: If you experience any problems registering with the VA Portal at any time in the process, a Help Desk form will appear. Please complete the form and submit it to VA.

Personal Information	
What is your name?	
Legal First Name*	
Middle Name	
Legal Last Name*	
Suffix	
Do You have a Social Security Number (SSN)? SSN*	⊙ Yes ⊖ No
Confirm SSN*	
lf registering as a Beneficiary, Do you have Veteran's VA Claim Number?	⊖ ^{Yes} ⊛ ^{No}
lf registering as a Military personal, Is your Service Number different from SSN?	o Yes o No
What is your date of birth? Date of Birth (mm/dd/yyyy)*	
What is your Gender?	
Gender*	o ^{Male} o ^{Female}
Did you serve under another last name?	'O ^{Yes} O ^{No}
Back Next Click Next to proceed	to the next step of the registration process

Step 4: Enter the information requested on the Contact Information screen. If you wish to receive information by email, be sure to select "Yes" to the last question on the screen. A box will then appear for you to enter your email address. Once complete, click the "Next" button to continue.



Step 5: Enter the information requested on the Login Security/Information screen. Your password has to meet strong password requirements so be sure to use a combination of upper and lower case letters, numbers, and some special characters. Once complete, click the "Next" button to continue.

Note: Do not use an exclamation point as your special character. The system will not accept it.

Login Security/ Information					
What user name would you User Name*	ı like to use?	Create your login id. The simplest login id to remember is First name dot last name.			
Confirm User Name*					
What is your password?		The password should have multiple characters, letters			
Password*	•••••	and numbers. A strong			
Confirm Password*	•••••	password provides account security.			
Please select 5 security qu	estions. Check the help	hints for more information.			
Security Question 1*	What is the last name of	your favorite teacher?			
Answer security question 1* HOME					
Security Question 2*	What is your favorite vac	cation place?			
Answer security question 2*	НОМЕ				
Security Question 3*	n 3* If you could be any actor/actress, who would it be?				
Answer security question 3*	НОМЕ				
Security Question 4*	What is the name of you	r favorite fictional character?			
Answer security question 4*	НОМЕ				
Security Question 5*	What professional sports star do you like the least?				
Answer security question 5*	home				
Back Next Click Next to	proceed to the next step o	f the registration process			

Step 6: Read the terms and conditions. Once read, click the "I Accept" box and then the "Submit" button to complete the registration process.

Note: It is very important to remember that a Veteran's personal information may be accessed through the portal account and that the user name and password should not be shared.

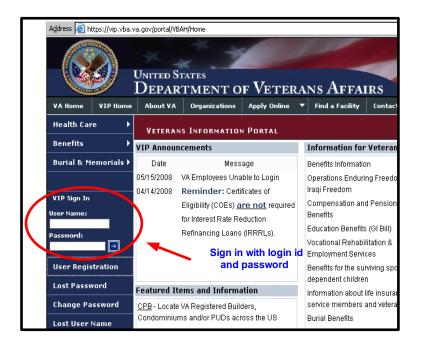
Main Personal Information Contact Information Security Information
Terms and Conditions
Please read carefully through all the terms and conditions. Please click submit to accept these terms and conditions.
These Terms of Use and Rules of Behavior apply to all users of the Veterans Information Portal.
Why Security Is Important For Everyone!
All users of the Veterans Information Portal should be aware that any system can potentially contain valuable and sometimes sensitive government and/or personal information, which must be protected to prevent disclosure, unauthorized changes, and loss. Each part of a system can introduce vulnerabilities to the whole, so protection must be consistent in order to be effective. On a larger scale, since these resources are typically connected to VA and other sensitive government networks (e.g., Social Security Administration, Internal Revenue Service, Department of Defense), any system compromise is a potential threat on a grand scale to the Federal Government.
User Information and Contacts Click Here
This site provides you with the following information when you are granted authorized user privileges on the Veterans Information Portal. After that, it is your responsibility to stay user of date on key personnel and phone numbers to assist you in using the Veterans Information Portal.
SUBMIT Click "Submit" to complete the registration

Step 7: You will receive a Successful Registration Notice! An email notification will also be sent to your email address if provided during registration.



II. Obtaining Your Certificate of Eligibility

Step 1: To obtain a Certification of Eligibility (COE), go to the Veterans Information Portal at <u>https://vip.vba.va.gov</u>. Sign into the system using your User Name and Password and then click on the **arrow** next to the password field to continue.




Step 2: Obtain your COE by double-clicking on the "Click Here" hyperlink found in the box labeled "My Home Loan Benefit Eligibility and Entitlement." (Additional benefits may be applied for through your homepage, such as the SAH grant.)

VA Home	VIP Home	About ¥A	Organizations	Apply Online	•	Logout	Contact VA	
Welcome, JASON My Services		VETERANS	VETERANS INFORMATION PORTAL			Click here to view the Certificate of Eligibility		
My Profile • My Profile • White Pages Applications • CPB • Life Insurance Online • myHealtheVet • VONAPP You may apply for restoration of entitlement here		My Home Loan Benefit Eligibility and Entitlement Your Certificate of Eligibility (COE) for Home Loan Benefits has been issued. Use the following link to access and print the COE. To view your COE click <u>Here</u> . If you need to update/correct your Certificate or upply for restoration of entitlement (apply for benefits online click hero). You may review an on-line correspondence file, as well as upload requested documents by clicking <u>here</u> .		e Be or an Co Be Ed	Veteran Information Benefits Information Operations Enduring Freedom and Iraqi Freedom Compensation and Pension Benefits Education Benefits (GI Bill) Vocational Rehabilitation & Employment Services Benefits for the surviving spouse, dependent children Information about life insurance for			
				e Be de				
		🖥 View My Messages				service members and veterans		
		The user doe	s not have any c	irrent messages		irial Benet		
		Announcements		VB	VBA Regional Office Home Pages			
		Date	Mes	sage	S	Special P	Programs	
						omeless \ nority Vete		

Step 3: You may now view and print your COE. In cases where the COE shows zero basic entitlement, VA may have incomplete information about your benefits or you may need to request restoration of your entitlement. In such cases, please follow the instructions in Part III.

Note: You may request a restoration of entitlement if your VA loan is paid in full and you no longer own the property. Please note that restoration is possible <u>without</u> disposal of the property one time only; however, any future restoration would require disposal of all properties obtained with a VA loan.



Note: If your message states that VA is unable to issue your COE, you will need to submit an application following the instructions outlined in Part III.



III. Submitting an Application or Requesting Restoration of Entitlement

Step 1: After logging into the Veterans Information Portal at <u>https://vip.vba.va.gov</u>, double-click on the "apply for benefits online click here" hyperlink found in the box labeled "My Home Loan Benefit Eligibility and Entitlement."

VA Home VIP Hom	e About VA	Organizations	Apply Online	▼ Logout	Contact VA		
Welcome, JASON My Services	Veterans	Cliv Veterans Information Portal					
 My Profile White Pages Applications CPB Life Insurance Online myHealtheVet VONAPP You may apply for restantion of 	Entitlement Your Certifica Loan Benefits following link To view your If you need t Certificate or entitlement (here).	oan Benefit Elig te of Eligibility ((s has been issue to access and p COE click <u>Here</u> . o update/correct apply for restor apply for benefit ew an on-line co s upload reques	COE) for Hame ed. Use the right the COE. It your ation of its online click rrrespondence	Benefits Infr Operations and Iraqi Fr Compensat Benefits Education E Vocational F Employmer Benefits for	Veteran Information Benefits Information Operations Enduring Freedom and Iraqi Freedom Compensation and Pension Benefits Education Benefits (GI Bill) Vocational Rehabilitation & Employment Services Benefits for the surviving spouse,		
restoration of entitlement here	documents b	y clicking <u>here</u> . Information about life ins essages service members and ve		about life insurance for mbers and veterans			
		The user does not have any current messages Announcements			Burial Benefits VBA Regional Office Home Pages		
	Date	Mess	age	Special F	Programs		
				Homeless \ Minority Vete			

Step 2: Enter the information requested on the "Personal Information" screen. Be sure to answer all of the questions accurately and completely. Once complete, click the "Next" button to continue.

Certificate of Eligibility Application	n - Personal Informat	tion
Personal Information Name:		
Social Security Number: Date of Birth:	XXX-XX-0929	Most of the info on this page will pre-populate from the
What is your address?		veterans profile
Select a Location	United States	•
Address Line 1 *	11 HOPE DRIVE	
Address Line 2		
City *	WALDORF	
State *	Maryland	•
Zipcode *	-	
Contact Information What is your email address? Email Address*	-	
	I 	
Confirm Email Address*		
What is your primary phone numbe Phone Number	(301)888-9999	
Select a method for the VA to conta	P 7	
Contact Method *	•	
NEXT Click Next to continue	the Certificate of Eligibili	ty Application

Step 3: Enter the information requested on the "Active/Reserve Tour Data" screen. You have to enter your tour(s) of service on this page; in most cases, a qualifying tour of service will require two years of active duty and honorable discharge. Six years of Reserve/National Guard time is usually required for the Reserve/National Guard. Once complete, click the "Next" button to continue.

Note: You will be required to upload a DD214 or a points statement to verify an active duty or Reserve/National Guard tour of service at a later stage in the process.

Certificate of Eligibility Application - Active / Reserve	ve Tour Data
Are you currently on active duty? *	×
Have you already completed one or more periods of active du (Include any periods served as a member of the Selected Re Guard activated for duty under Title 10 USC. Exclude periods training (ADT) or AGR service)	serve or National
Enter each period of active duty service below by clickin service, please list each period separately (click Save T	
Add Tour	
Date Entered (mm/dd/yyyy) *	
Date Released (mm/dd/yyyy) *	
Service Number if different from SSN	
Branch of Service *	•
Last Name used if different than current name	
Officer / Enlisted *	×
Save Tour	
Saved Tours:	
No Tours Saved	
Are you currently serving in the Selected Reserve or National	Guard? * No 💌
Have you already completed one or more periods of service in Reserve or National Guard? *	the Selected Yes
Add Tour	
Were you discharged, retired or separated from service becau	use of a disability? * 🛛 Yes 💌

Step 4: Answer the questions on the "Prior VA Loan Information" screen. Once complete, click the "Next" button to continue.

Certificate of Eligibility Application - Prior VA Loan	Information
Normally VA receives notification from the lender that a loan happen. To prevent delays, it is advisable to provide evidence with your application. The next screen will provide you the documentation.	e that the prior loan has been paid in full
Have you ever had a VA home loan? *	Yes 🔻
Do you now own any home(s) that you purchased or refinanced with a VA guaranteed loan? *	No
BACK NEXT Click Next to continue the Cen	tificate of Eligibility Application

If you select "Yes" to the second question, additional information is requested (as illustrated in the second screen shown below). Please note that you should only answer "Yes" to **one** of the five questions. The following bullets provide helpful information for answering these questions.

- Do you want your entitlement restored to refinance this home (cash out refinance)?
 = Only answer "Yes" to this question if you plan to obtain a "cash-out" or "regular" refinance loan.
- Are you applying for a Certificate of Eligibility because you plan to refinance an existing VA loan to obtain a lower interest rate without receiving any cash proceeds (IRRRL/Streamline)? = Only answer "Yes" to this question if you plan to obtain an Interest Rate Reduction Loan.
- Do you want your entitlement restored to use on a different home? = Only answer "Yes" to this question if you want to restore your entitlement without disposal of the property. Please note that any future restoration would require disposal of all properties obtained with a VA loan.
- Do you intend to sell this home before closing on your next VA guaranteed home loan? = Only answer "Yes" to this question if you plan to sell this home before closing on your new loan.
- Are you applying for a Certificate of eligibility to determine the amount of home loan entitlement you have available for another VA loan without restoring = Only answer "Yes" to this question if you want to know your remaining entitlement and do not want to restore your entitlement.

Once complete, click the "Next" button to continue.

Have you ever had a VA home loan? * Do you now own any home(s) that you purchased or refinanced with a VA guaranteed loan? * Please provide the following information about t Street Address *	If you select yes then additional questions concerning your prior loan will appear
City *	
State *	
County *	
Date of Loan (mm/yyyy)	
Loan Status	•
Do you want your entitlement restored to refinance t Are you applying for a Certificate of Eligibility becaus VA loan to obtain a lower interest rate without receiv (IRRRL/Streamline)? *	se you plan to refinance an existing
Do you want your entitlement restored to use on a d	ifferent home? *
Do you intend to sell this home before closing on yo	ur next VA guaranteed home loan? *
Are you applying for a Certificate of Eligibility to dete entitlement you have available for another VA loan w this home? *	
Save Loan Click to add loan. If entering of Wext' button below.	only one loan, submit the form using the

Step 5: Depending on the reason you are submitting an application, you may need to upload documents, such as a HUD-1 or a DD-214. Select the appropriate "Document Type" from the drop-down menu. Next, enter a short description of the document. Click on the "Browse" button and search for the appropriate document saved on your computer. Click on the "Upload File button." Repeat as necessary. Once all documents are saved, then select the "Next" button to continue.

What Documents Should Veterans Upload?

- If you are currently serving on active duty, then upload a Statement of Service.
- If you previously served on active duty, then upload a copy of the DD214 with type of discharge.
- If you served or are serving in the Reserves or National Guard, then upload Points Statement that displays six years of service.
- If seeking restoration of entitlement because you have paid off your previous VA Home Loan, then upload one of these documents: HUD-1, Mortgage Payoff Statement, or Settlement Statement.

Personal Information Tour Inform			ds
	pplication - Upload Docur pporting documents if they e submission of your applic	are available. If i	not,
Document Type *	HUD 1		
Description *]	
Upload File *		Browse	
	Upload File		
	l	Jploaded Docum	ents:
Id Document Type	Correspondence Type	Description	Date
BACK NEXT	Click Next to continue the Cer	tificate of Eligibility	Application

Step 6: Certify and submit your application for processing. If successful, you will obtain an online message confirming receipt of your submission. Please check your homepage weekly to see if the determination has been completed.

OR CONSPIRACY	TES PROVIDE PURPOSED	TO INFLUENCE TI	TIES FOR FRAUD, II	IY GUARANTY	MISREPRESENTATION OR INSURANCE DY 1	omplete the application process I, CRIMINAL CONNIVANCE THE SECRETARY OF ation entered was correct.
Personal Informati	ion					
Name:	ion -					
Social Security Nu	mher:			XXX	-XX-0929	
Date of Birth:						
Contact Informatio	n					
Sontact morniada				11	HOPE DRIVE	
Address:					. MD .	
Email Address:					, MD .	
Phone Number				(30)	1)888-9999	
Preferred Contact I	Method:			Em		
our Information						
Currently Active Du Date Entered Act				No		
Branch of Service						
Completed one or i		factive duty:		No		
	Entered	Released	Service Num	Branch	Alt. Last Name	Officer/Enlisted
Tours Entered	01/01/1990	01/01/1990		Army		Enlisted